GETTING STARTED

CHAPTER 1

TABLE OF CONTENTS

Manual Overview
Overview of this Publication
Who Should Read This Manual
Technical Support
Special Symbols
Receiving and Inspection
Available Models
Reshipping
Long Term Storage
Warranty

MANUAL OVERVIEW

OVERVIEW OF THIS PUBLICATION

The IronHorse General Purpose DC Motor User Manual describes the installation, maintenance and use of all IronHorse General Purpose DC Motors.

WHO SHOULD READ THIS MANUAL

This manual contains important information for those who will install, maintain, use and/or resell any of the IronHorse motors.

TECHNICAL SUPPORT

By Telephone: 770-844-4200

(Mon.-Fri., 9:00 a.m.-6:00 p.m. E.T.)

On the Web: support.automationdirect.com

Our technical support group is glad to work with you in answering your questions. If you cannot find the solution to your particular application, or, if for any reason you need additional technical assistance, please call technical support at **770-844-4200**. We are available weekdays from 9:00 a.m. to 6:00 p.m. Eastern Time.

We also encourage you to visit our web site where you can find technical and non-technical information about our products and our company. Visit us at **www.automationdirect.com**.

SPECIAL SYMBOLS



NOTE: When you see the "notepad" icon in the left-hand margin, the paragraph to its immediate right will be a special note.




WARNING: When you see the "exclamation mark" icon in the left-hand margin, the paragraph to its immediate right will be a WARNING. This information could prevent injury, loss of property, or even death (in extreme cases).

RECEIVING AND INSPECTION

UNPACKING

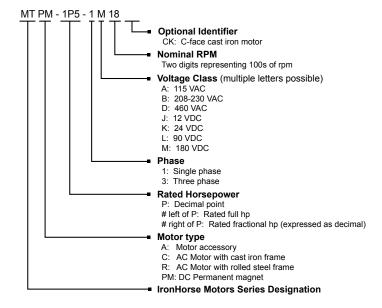
After receiving an IronHorse motor, please check for the following:

- Open the motor packaging and inspect for damage during shipment.
- Make sure the part number indicated on the motor nameplate corresponds with the part number on your order.
- For all 56C-frame motors, make sure that the shipment contains the motor, with attached removable mounting foot and two spare brushes.



AVAILABLE MODELS

IRONHORSE MOTORS PART NUMBER INFORMATION



PERMANENT MAGNET DC MOTORS FEATURES AND SPECIFICATIONS

SMALL-FRAME PERMANENT MAGNET DC (PMDC) MOTORS

IronHorse small-frame PMDC motors are available from 1/3 hp to 1/4 hp. All models have a TENV rolled steel frame. Motors have easy-access brushes.





SMALL-FRAME PMDC MOTOR SPECIFICATIONS

Motor Specifications – Small-Frame DC Motors													
Part Number	Voltage (VDC)	НР	Speed (rpm)	F.L. Torque (oz·in)	F.L. Current (A)	Resistance (Ω)	Inductance (mH)	Shaft Dia (in)	Pilot Shaft (in)	Overhung Load (lb)	Axial/ Thrust Load (lb)	Wiring Type	Motor Weight (1b)
MTPM-P10-1JK43	12 24	1/20 1/10	1746 4252	28	4.83	0.603	1.33	0.3125	1.00	85	70	flying	2.75
MTPM-P13-1JK42	12 24	1/17 1/8	1825 4224	32	5.39	0.459	1.18	0.3123	1.00		/0	leads	3.25
MTPM-P17-1JK43	12 24	1/13 1/16	1841 4290	42	7.54	0.324	1.58						5.3
MTPM-P25-1JK40	12 24	1/6 1/4	1732 3996	96 80	14.3 12.2	0.101	0.472	0.50	2.02	130	150	junction box	7.8
MTPM-P25-1JK44	12 24	1/5 1/4	1854 4375	113 70	18.1 11.9	6.91	0.383						9
MTPM-P03-1L18		1/31	1797	18	0.39	41.3	96.0	0.3125	1.00	85	70	flying	2.75
MTPM-P04-1L17		1/26	1749	22	0.46	31.6	85.5	0.3123	1.00	05	/0	leads	3.25
MTPM-P05-1L19	90	1/19	1917	28	0.68	17.0	66.3						5.3
MTPM-P13-1L19		1/8	1917	73	1.4	5.16	30.2						7.8
MTPM-P14-1L19		1/7	1740	86	1.61	5.65	29.6	0.50	2.02	130	150	junction	9
MTPM-P07-1M24		1/15	2440	28	0.42	44.1	177	0.50	2.02	130	130	box	5.3
MTPM-P13-1M19	180	1/8	1865	73	0.73	25.0	111						7.8
MTPM-P14-1M18		1/7	1828	84	0.83	30.0	129						9

ROLLED STEEL 56C FRAME PERMANENT MAGNET DC (PMDC) MOTORS

IronHorse 56C frame PMDC motors are available from 1/3 hp to 2hp. All models have a TEFC or TENV rolled steel frame, cast aluminum end bell and removable mounting bases. Motors have easy-access brushes.



ROLLED STEEL 56C FRAME PMDC MOTOR SPECIFICATIONS

Motor Specifications – DC 56C Frame Motors – 1800 RPM									
Part Number	HP	Base RPM	Armature Voltage	Housing	NEMA Frame	Service Factor	F.L. Amps	Motor Weight (lb)	Approx Ship Weight (lb)
MTPM-P33-1L18	1/3			TENV	56C flange mount		3.5	17.70	19
MTPM-P50-1L18	1/2		90 VDC	IEINV		1.0	5.2	20.74	22
MTPM-P75-1L18	3/4			TEFC			7.8	25.30	27
MTPM-001-1L18	1						10.4	28.36	30
MTPM-1P5-1L18	1-1/2						15.4	34.97	37
MTPM-P33-1M18	1/3	1800		TENV			1.75	17.60	19
MTPM-P50-1M18	1/2						2.6	20.74	22
MTPM-P75-1M18	3/4		180 VDC				3.9	25.58	27
MTPM-001-1M18	1			TEFC			5.2	28.32	30
MTPM-1P5-1M18	1-1/2						7.7	35.70	37
MTPM-002-1M18	2						9.8	61.95	65
Note: Please review the AutomationDirect Terms & Conditions for warranty and service on this product.									

ROLLED STEEL 56C FRAME PMDC PERFORMANCE DATA

	Performance Data * – DC 56C Frame Motors – 1800 RPM																		
Part Number	НР	Armature Voltage (VDC) Armature Resistance (요) Inductance (mH) DC Power Form Factor *** Ambient Temp. (°C [°F]) Insulation Class DE Ball Bearings		Ball Bearings		Mounting Wire / Housing		Speed Range	ll Speed Range	Base / Type	Paint Color	Rotor Inertia (kG/m ²)	Efficiency (%)						
		Armatu	Armatu	Indi	Full Load	DC Pow	Ambien	Insu	DE	ODE		Wi		Constant Torque	Overall	8	F		Eff
MTPM-P33-1L18	1/3		1.85	13.23	0.97							Junction Box						0.01956	79
MTPM-P50-1L18	1/2		1.31	9.21	1.46	2		F			Top Mounted							0.02365	80
MTPM-P75-1L18	3/4	90	0.86	6.26	2.19													0.02795	80
MTPM-001-1L18	1		0.67	4.98	2.92		40°C (104°F)							5	_	ple	Ovable '	0.03225	80
MTPM-1P5-1L18	1-1/2		1.45	3.74	4.38								٦	RPM	RPN	ova		0.04945	81
MTPM-P33-1M18	1/3		7.6	52.23	0.97	1.35			6203	400	tion	Keyed	800	8	Sem	Gray	0.01956	79	
MTPM-P50-1M18	1/2	180	5.25	37.02	1.46						l dc	nuc	Y	90-1800	0-2000 RPM	Rigid Removable		0.02365	80
MTPM-P75-1M18	3/4		3.23	26.02	2.19							_						0.02795	80
MTPM-001-1M18	1		2.63	19.86	2.92													0.03225	80
MTPM-1P5-1M18	1-1/2		1.45	14.08	4.38													0.04945	81
MTPM-002-1M18	2		1.45	11.26	5.84													0.09675	85

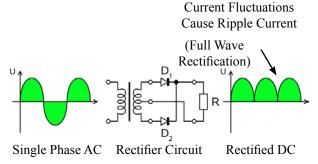
^{*} For performance curves and additional data, refer to Chapter 5: Reference.

^{**} See the discussion of Form Factor in the following section of this chapter.

PERMANENT MAGNET DC MOTORS FEATURES AND SPECIFICATIONS (CONTINUED)

FORM FACTOR

The voltage normally used to power a permanent magnet (PM) DC motor is not pure DC. It is derived by rectifying a supplied AC voltage. The resulting DC voltage has a ripple that is related to the frequency of the AC input, as shown in the example below.



Form factor is the ratio of I_{rms} to I_{dc} and indicates how close the driving voltage is to pure DC. The form factor for a DC battery is 1.0. The higher the form factor is above 1.0, the more it deviates from pure DC. The Form Factor Table shows examples of commonly used voltages.

Form factor should not exceed 1.40 for continuous operation. Half wave rectification is not recommended as it increases form factor.

Operating Ironhorse PMDC motors with DC voltages with form factors higher than 1.40 can result in premature brush failure and excessive motor heating.

Form Factor Table							
Form factor	DC voltage source						
1.0	Battery (pure DC)						
1.05 *	Pulse width modulation (PWM)						
1.40 **	Full wave rectification (single phase)						
1.9 ***	Half wave rectification (single phase)						
* All <u>DC-input</u> IronHorse GSD series DC drives are 1.05. * IronHorse AC-input GSD5 DC drive is 1.05. ** Single phase full wave rectification is the most common form of DC drive in 0.33–2 hp range. All <u>AC-input</u> IronHorse GSD series DC drives are 1.40 or better. *** Not Recommended.							

RESHIPPING

If an IronHorse motor needs to be reshipped from the initial shipping point, the following procedures should be followed to protect the motor from damage.

- 1) If the original packaging is to be used for reshipment, inspect the packaging for previous shipping damage and repackage if necessary. Take care to protect the motor body, fan cover and shaft.
- 2) It is a good idea to bolt or strap the motor to a platform that fits securely in the bottom of the shipping crate or box. This helps prevent the motor from shifting during transport and thus protects the bearings from damage.

LONG TERM STORAGE

The following preventative measures should be taken when storing IronHorse motors for a long period of time.

- 1) Store motors in a controller temperature, dry atmosphere free of excess dirt, dust and airborne particles.
- 2) Rotate the motor shaft every sixty days to prevent hardening of the bearing grease.

WARRANTY

IronHorse 56C-frame PMDC motors carry a two year warranty from the date of invoice, and the small-frame PMDC motors carry our standard one year warranty.