Sense SLT Series Submersible Level **Transmitters**



Part No. SLT1-005-L30

Part No. SLT2-005-L30

Submersible Level Transmitters

The ProSense SLT series submersible level sensors provide continuous liquid level measurement by sensing the hydrostatic pressure produced by the height of liquid above the sensor and providing a 4-20 mA output signal compatible with PLCs, panel meters, data loggers, and other electronic equipment. The shielded cable with atmospheric vent tube and a tough polyurethane jacket incorporating an exclusive "water block" liner beneath the jacket is attached to the sensor using an over-molding process that prevents moisture intrusion. The SLT1 series has a slim 1-inch diameter housing and a ported bullet nose cap for protection of the sensor diaphragm. The SLT2 series features a large 2.75 inch diameter PTFE flexible diaphragm surrounded by a 316 stainless steel non-fouling protective cage. Accessories include a desiccant vent filter, aneroid bellows, junction boxes, and replacement nose caps.

Features

- Models with ported nose cap or non-fouling cage for diaphragm protection
- Durable 316 SS construction for reliable, long life in harsh environments
- Shielded cable with atmospheric vent; overmolded to prevent moisture intrusion
- 1/2 inch NPT male threaded conduit connection on the sensor housing standard
- Pre-calibrated ranges up to 50 psig (115.3 ftWC)
- to meet the most common submersible level applications in vented tanks, reservoirs & ground water systems
- +/-0.25% accuracy standard
- All sensors include UL and FM hazardous location approvals for intrinsically safe applications and are CE marked
- Made in the USA

Applications

- · Lift station monitoring
- · Liquid level in vented tank
- · Landfill leachate monitoring
- Construction by-pass pumping
- Dewatering

- · Pump control
- · Slurry tank liquid level
- Wastewater









SLT Series Submersible Level Transmitters						
Model	Range	Cable Length*	Diaphragm / Protection	Price	Weight (lbs)	
<u>SLT1-005-L30</u>	0–5 psig (11.5 ftWC)	30ft (9.1 m)		Retired	1.9	
<u>SLT1-015-L60</u>	0–15 psig (34.6 ftWC)	60ft (18.3 m)		Retired	3.4	
<u>SLT1-020-L60</u>	0–20 psig (46.1 ftWC)	60ft (18.3 m)	316 Stainless steel diaphragm / Ported POM (polyoxymethylene) nose cap	Retired	3.4	
<u>SLT1-030-L100</u>	0-30 psig (69.2 ftWC)	100ft (30.5 m)		Retired	5.4	
<u>SLT1-050-L140</u>	0–50 psig (115.3 ftWC)	140ft (42.7 m)		Retired	7.4	
<u>SLT2-010-L40</u>	0–10 psig (23.1 ftWC)	40ft (12.2 m)	Flexible PTFE (polytetrafluoroethylene) diaphragm / Non-fouling stainless steel cage	Retired	5.5	

^{*} It is required that any excess cable length be accommodated in a service loop and that the cable NOT be shortened as this will void the warranty. If longer transmitter cable is needed, terminate the sensor in an <u>SLT-JB1</u> or <u>SLT-JB2</u> junction box and run standard non-vented instrumentation cable between the junction box and the measuring electronics.

Orse SLT Series Submersible Level Transmitters

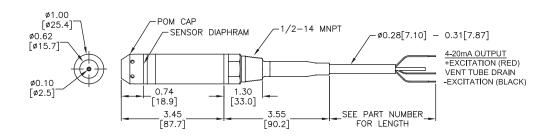
SLT Se	eries Submersible Level Transmittter Technical Specifications		
Static Accuracy*	±0.25% FS (full scale)		
Resolution	+0.0001% FS		
Wetted Materials	SLT1: 316SS; POM (polyoxymethylene), PUR (polyurethane); SLT2: 316SS; POM (polyoxymethylene), PUR (polyurethane), PTFE (polytetrafluoroethylene)		
Compensated Temp. Range	0 to 50°C [32 to 122°F]		
Thermal Error	±0.1% FS/°C (maximum allowable deviation from the best fit straight line due to a change in temperature)		
Operating Temp. Range	-20 to 60°C [-4 to 140°F]		
Protection Rating	IP 68, NEMA 6P		
Excitation	9–28 VDC		
Input Current	20mA max		
Output	4–20 mA		
Zero Offset	w0.25 mA		
Output Impedance	$750\Omega\Omega$ max. @ 24VDC (see loop resistance chart by the wiring drawings for other power supply voltages)		
Mounting	Vertical		
Insulation Resistance	100MΩ at 50VDC		
Circuit Protection	Polarity, surge/shorted output		
Cable Jacket Material	PUR (polyurethane)		
Cable Pull Strength	200lbs (90kg)		
Number of Conductors	2 + Drain		
Conductor Size	22AWG (0.33 mm²) spiral tinned copper wire foil shield with 20AWG (0.52 mm²) drain wire		
Vent Tube	PUR (polyethylene) 0.016 in (0.41 mm) ID		
Cable Seal	Molded PUR (polyurethane)		
Certifications / Agency Approvals	UL (E197886), CE, RoHS, FM (3036412)		

^{*} Combined effects of non-linearity, hysteresis and repeatability, best fit straight line method.

Dimensions

inches [mm]

SLT1 Series



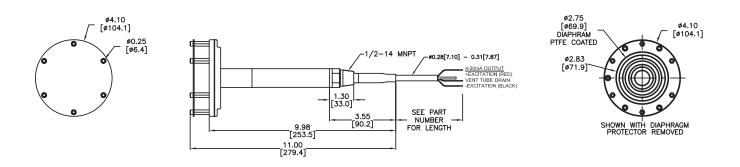
See our website www.AutomationDirect.com for complete Engineering drawings.

Orse SLT Series Submersible Level Transmitters

Dimensions

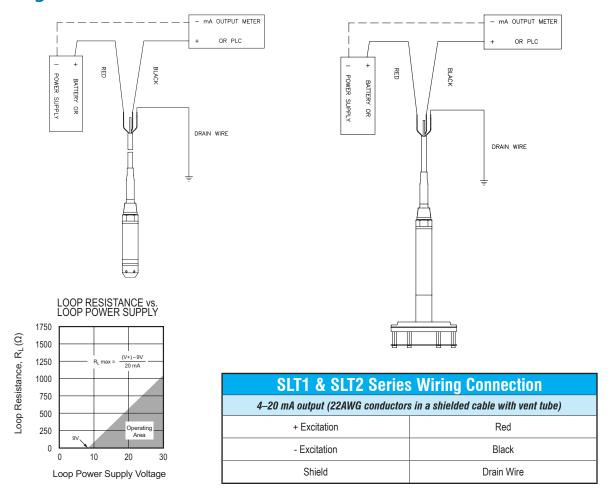
inches [mm]

SLT2 Series



See our website www.AutomationDirect.com for complete Engineering drawings.

Wiring



www.automationdirect.com Level Sensors tULS-57

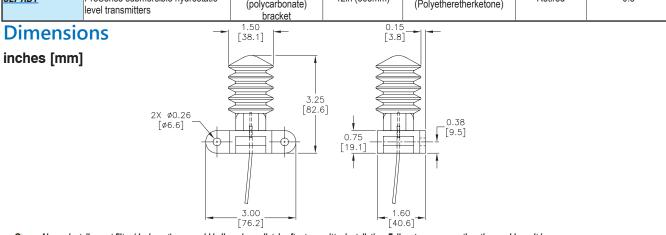
Orsense SLT Series Submersible Level Transmitter Accessories



Submersible Level Transmitter Aneroid Bellows

The aneroid bellows is a maintenance-free alternative to desiccant filters for moisture protection on vented gage transmitters. Made of flexible neoprene material attached to a polycarbonate mounting bracket, the bellows fluctuates with changes in atmospheric pressure, maintaining a constant barometric reference. Note that the use of the bellows results in a closed reference pressure system subject to zero shift errors induced by changing temperatures of up to 0.003 psi/°C.

Submersible Level Transmitter Aneroid Bellows						
Part No.	Description	Housing Material	Tubing Size	Connector Material	Price	Weight (lbs)
	ProSense aneroid bellows, for ProSense submersible hydrostatic level transmitters	Neoprene bellows attached to a PC (polycarbonate) bracket	12in (305mm)	PEEK (Polyetheretherketone)	Retired	0.8



Always install a vent filter (desiccant) or aneroid bellows immediately after transmitter installation. Failure to use one or the other could result in premature failure of the transmitter, which would not be covered by warranty.

See our website www.AutomationDirect.com for complete Engineering drawings.

www.automationdirect.com

Orsense SLT Series Submersible Level Transmitter Accessories



Junction Boxes for Submersible Level Transmitters

The submersible level transmitter junction boxes provide a water-resistant enclosure for electrically connecting the transmitter cable to the user's system via a terminal strip. The enclosure also provides a convenient location for terminating the transmitter's vent tube to a vent filter (included in Part No. <u>SLT-JB1</u>) or an aneroid bellows (included in Part No. <u>SLT-JB2</u>). The enclosure is constructed of polycarbonate with a clear top incorporating a neoprene seal. The junction box is rated IP56.

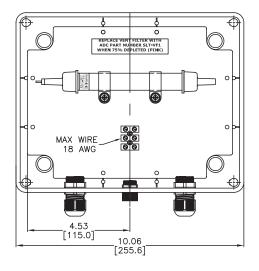
Application

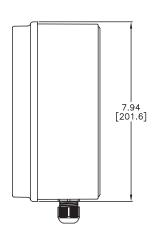
 If longer transmitter cable is needed, terminate the sensor in an <u>SLT-JB1</u> or <u>SLT-JB2</u> junction box and run standard instrumentation cable between the junction box and the measuring electronics.

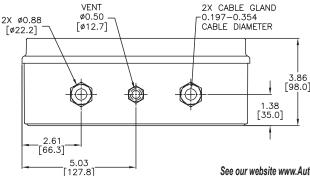
ProSense Junction Boxes for Submersible Level Transmitters					
Part No.	Description	Price	Weight (lbs)		
	ProSense junction box for ProSense submersible hydrostatic level transmitter with SLT-VF1 indicating desiccant vent filter	Retired	2.5		
	ProSense junction box for ProSense submersible hydrostatic level transmitters with SLT-AB1 aneroid bellows	Retired	2.5		

Dimensions

inches [mm]
Part No. SLT-JB1





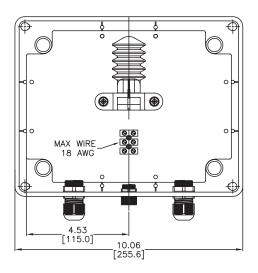


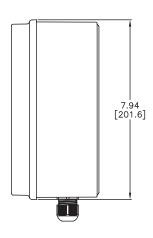
See our website www.AutomationDirect.com for complete Engineering drawings.

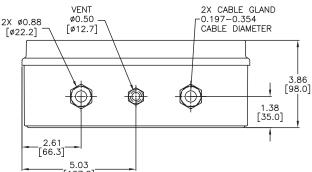
Orsense SLT Series Submersible Level Transmitter Accessories

Dimensions

inches [mm] Part No. <u>SLT-JB2</u>







See our website www.AutomationDirect.com for complete Engineering drawings.